Bajaj Finserv Large Cap Fund

(An open ended equity scheme predominantly investing in large cap stocks)

Focusing on Champions of Corporate India

NFO Date: 29th July 2024 to 12th August 2024







What are Large Caps?

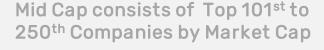
What are Large Cap?



Large Cap consists of Top 100 Companies by Market Cap

- Market Leaders
- Extensively researched by Analysts
- High Institutional Holding Both Domestic and International.

Market Cap 19,00,000 Cr to 84,000 Cr



- Under researched by analysts,
- Under owned by FII/DII*
- Companies with High Growth potential.

Market Cap 82,000 Cr to 27,000 Cr

*FII- Foreign Institutional Investors

*DII- Domestic Institutional Investors

Small Cap Consists of 251st Company and below by Market Cap

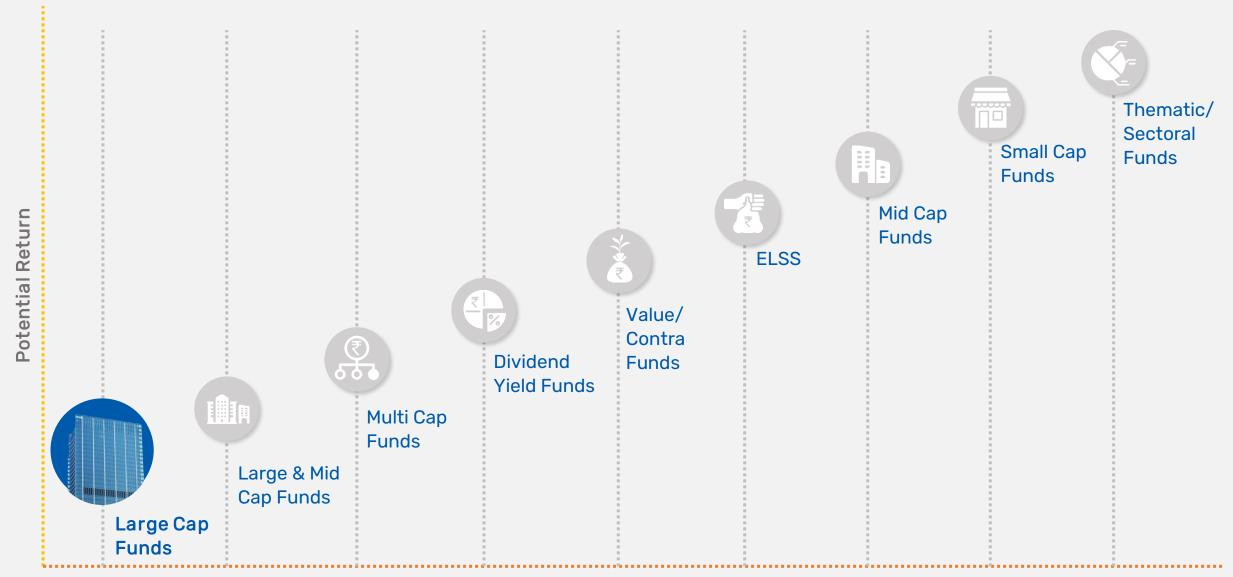
- Early-Stage companies
- Volatile Growth Story
- Under owned by FII/DII
- Under researched by analysts.





Risk Return Matrix of Equity Funds





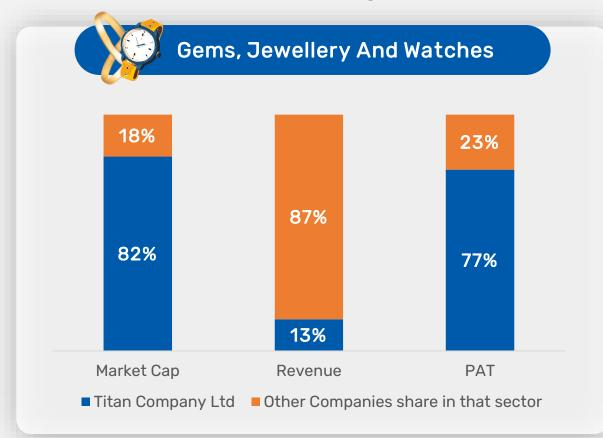


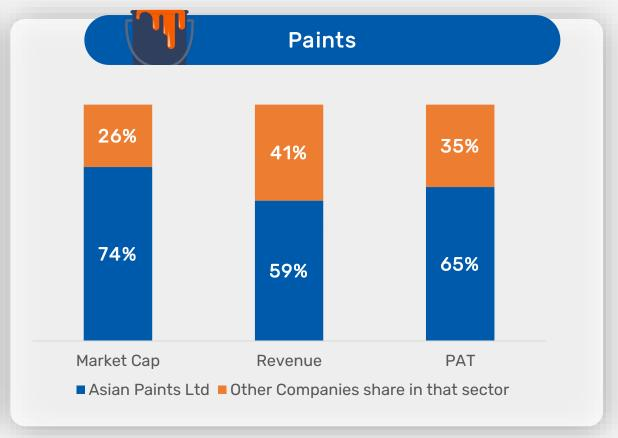


In this Product Presentation "Champions Of Corporate India" refers to Large Cap companies



Proxy Play for growth in many sectors: Market Cap Champions





Titan Company Ltd:

Revolutionized Indian watch and jewelry industry with quality, innovation, and strong branding, emerging as a leading lifestyle company.

Asian Paints Ltd:

Innovated in paint technology, marketing strategies, and distribution network, becoming India's largest and most trusted paint company.

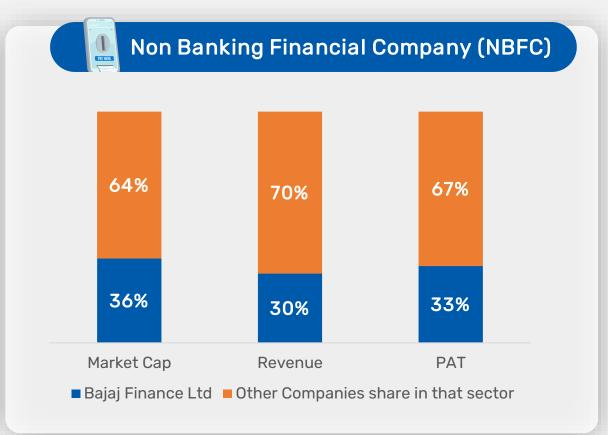


Proxy Play for growth in many sectors: PAT Champions





Disrupted food delivery with user-friendly platform, extensive restaurant partnerships, and strategic expansions, becoming a leading food tech company in India.

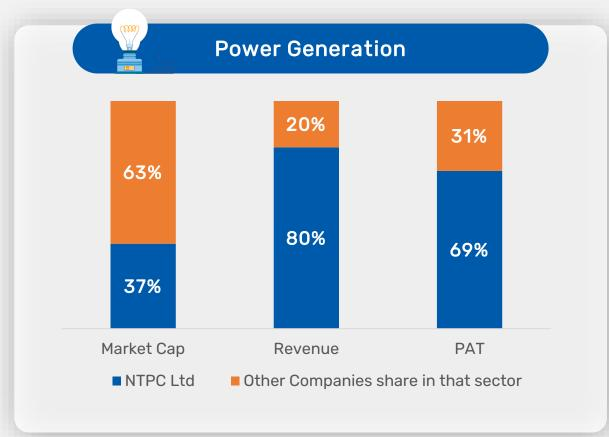


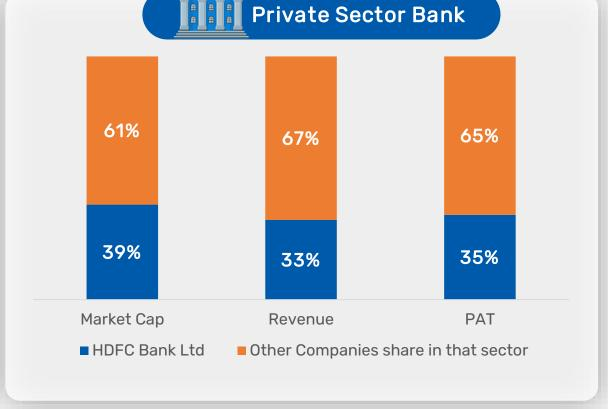
Bajaj Finance Ltd:

Revolutionized consumer finance with innovative lending solutions, digital transformation, and customer focus, leading India's non-banking financial sector.



Proxy Play for growth in many sectors: Revenue Champions





NTPC Ltd:

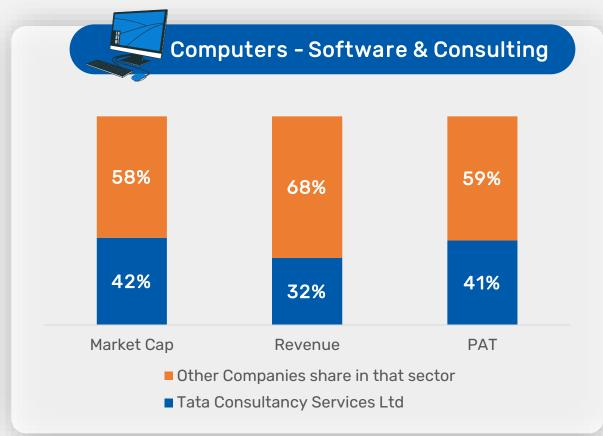
Dominated Indian power sector with large-scale thermal power plants, efficient operations, and commitment to renewable energy, becoming the largest energy producer.

HDFC Bank Ltd:

Transformed Indian banking with customer-centric approach, innovation, and strong financial performance, emerging as India's premier private bank.

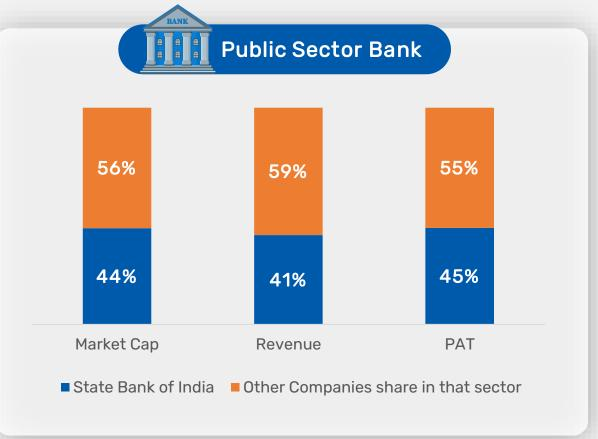


Proxy Play for growth in many sectors: Champions across parameters





Pioneered Indian IT services globally through innovation, quality, and customer-centric solutions, becoming a top global IT leader.

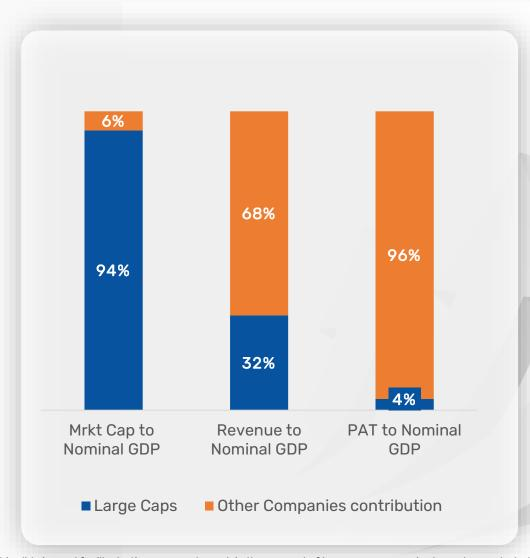


State Bank of India:

Leveraged extensive network, government backing, and customer trust to dominate Indian banking as the largest public sector bank.

Contribution of Champions to India's Growth.







Economic Growth:

Major GDP* contributors with extensive operations, creating millions of jobs.



Technological Advancement:

Lead innovation in IT, automotive, and aerospace sectors.



Trade and Exports:

Enhance trade balance and foreign exchange through significant exports.



Access to capital:

Attracts easy domestic credit and FDI, fostering growth.

This slide is used for illustrative purpose to explain the concept of how some companies apart from the mentioned in these slides who can be called as Champions of Corporate India. Past performance may or may not be sustained in future and should not in any manner be construed that these companies might be able to retain their market leadership. Source: Bloomberg Data as on 31st March 24 for Nifty 100 Index Past performance may or may not be sustained in future





Why invest in Champions of Corporate India?

In this Product Presentation "Champions Of Corporate India" refers to Large Cap companies

Growth Contribution of Some of the Largest Companies in India



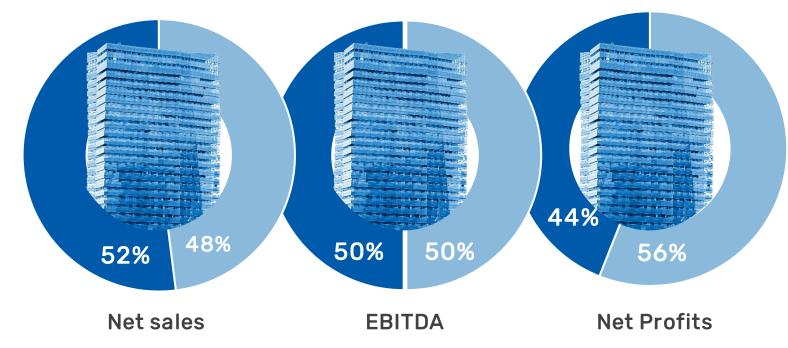
Large caps have meaningful economic contribution



Top 50 (Nifty 50 Cos)



Next 450 Cos





Barometers of economy's health.



Market/Sector leaders.



Resilience to economic downturns.



Prudent liquidity profile.



Global presence.



Considered as safe haven by FIIs and FPIs.



History of consistent long term wealth creation.



Large Cap have easier access to Capital and Reputed Management.

and many more advantages...

Source: Bloomberg, As on 31st March 24 for Nifty 50 and Nifty 500 | Past performance may or may not be sustained in future

Indian Economy Rising to the 3rd Spot



Top 10 Economies Decade Wise in USD

Rank	1980	1990	2000	2010	2020	2030E
1	United States	China				
2	Japan	Japan	Japan	China	China	United States
3	Germany	Germany	Germany	Japan	Japan	India
4	France	France	United Kingdom	Germany	Germany	Japan
5	United Kingdom	United Kingdom	France	France	United Kingdom	Germany
6	Italy	Italy	China	United Kingdom	India	United Kingdom
7	Canada	Canada	Italy	Brazil	France	France
8	Mexico	Spain	Canada	Italy	Italy	Brazil
9	China	China	Mexico	India	Canada	Canada
10	Spain	Brazil	Brazil	Russia	Korea	Russia

Source: Bloomberg, IMF, 2030 estimates from CEBR (The Centre for Economics and Business Research)

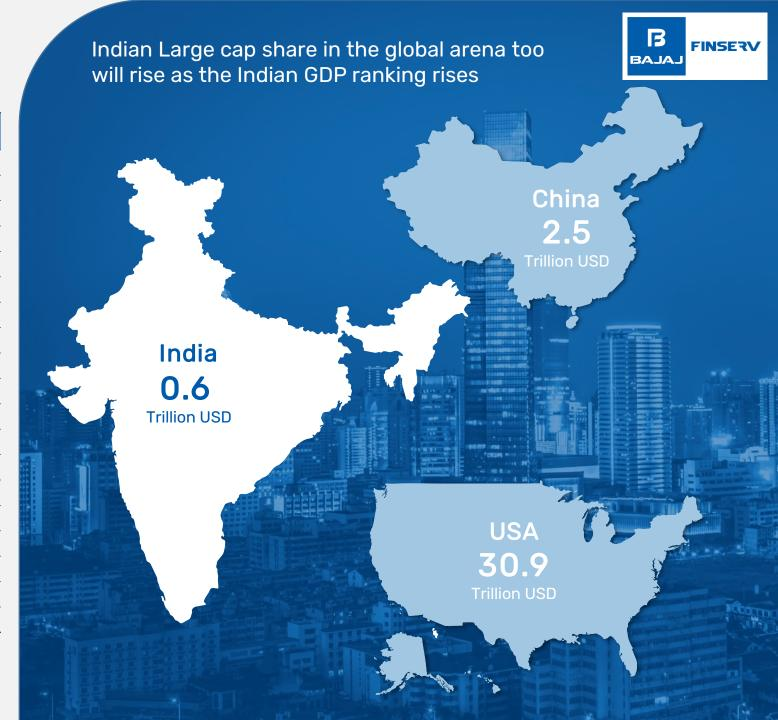
A lot more room to grow..

Countries	Number of Companies	% Share in top 100
United States	60	72.50%
China	11	5.87%
Saudi Arabia	1	4.26%
France	4	2.47%
United Kingdom	5	2.38%
Taiwan	1	2.10%
Switzerland	3	1.70%
Denmark	1	1.55%
India	3	1.34%
Netherlands	2	1.32%
South Korea	1	0.91%
Germany	2	0.87%
Japan	1	0.65%
UAE	1	0.57%
Ireland	1	0.45%
Spain	1	0.37%
Canada	1	0.35%
Australia	1	0.34%
Total	100	100%

Source: Bloomberg, As of 30th June 24

Market capitalization in Trillion USD has been considered for the above data.

BAJAJ FINSERV ASSET MANAGEMENT LIMITED



Indian Large Cap in Global context



Top companies by market cap in India **Top 10 Indian Companies** Market Cap (Billion USD) Reliance Industries Ltd. \$197 Tata Consultancy Services Ltd. \$174 HDFC Bank Ltd. \$150 \$104 ICICI Bank Ltd. Bharti Airtel Ltd. \$102 \$82 Infosys Ltd. \$81 State Bank Of India ITC Ltd. \$65 Larsen & Toubro Ltd. \$60 Axis Bank Ltd. \$48 Top companies by market cap in USA Top 10 US Companies Market Cap (Billion USD) Microsoft \$3,475 \$3,471 Apple **NVIDIA** \$3.095 Alphabet (Google) \$2,363 Amazon \$2,081 Meta Platforms (Facebook) \$1,370 Berkshire Hathaway \$887 \$869 Eli Lilly Tesla \$802 \$793 **Broadcom**

- Champions of
 Corporate India,
 embodying resilience
 and innovation, are
 rapidly expanding to
 capitalize on India's
 dynamic economy,
 leveraging a robust
 consumer base and
 rising middle class.
- Indian large caps still have substantial room to grow compared to the largest US companies.

BAJAJ FINSERV ASSET MANAGEMENT LIMITED

Source: Bloomberg, Data as on 30th June 2024



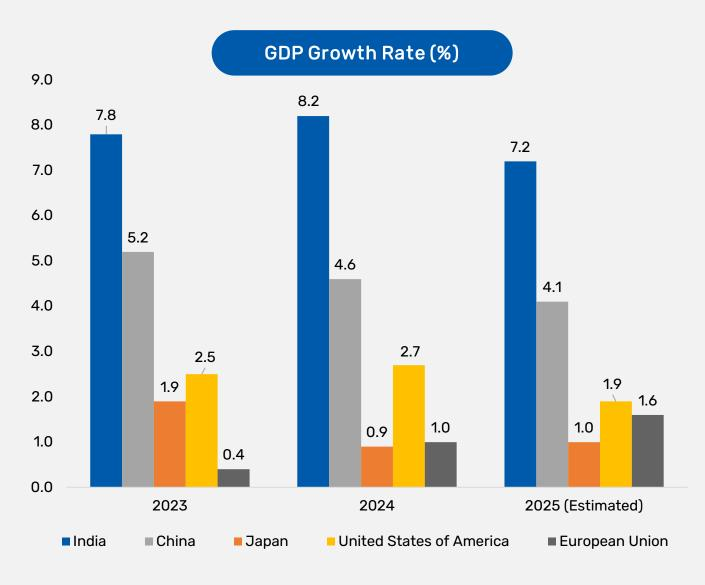


India poised to grow with Champions of Corporate India at the forefront

In this Product Presentation "Champions Of Corporate India" refers to Large Cap companies

Gearing up for India's Golden Era







- India has historically exceeded global performance estimates on growth.
- Large caps are likely to be major beneficiary from India's GDP (Gross Domestic Product) growth through increased consumer demand and expanded investment opportunities.

Source: IMF; Data as on 7th June 2024.



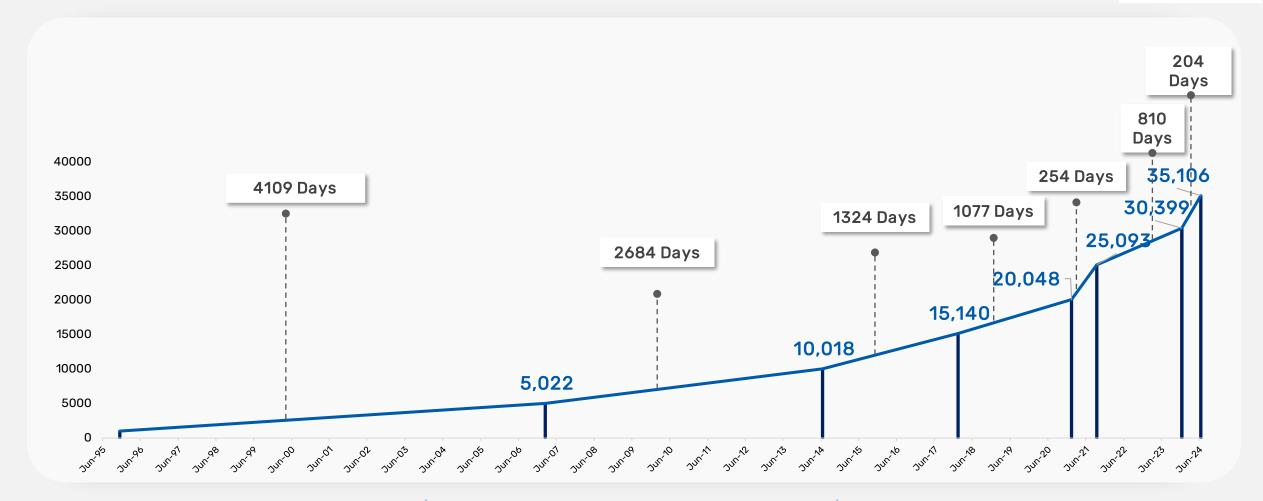


Why Large Caps Now?

BAJAJ FINSERV ASSET MANAGEMENT LIMITED

Nifty 50 TRI Milestones: Time taken to cross 5,000 points





- The intervals of achieving incremental 5K points on Nifty 50 TRI is on a declining trend.
- Thus, highlighting the **potential for faster** wealth creation from large caps.

 Recently Nifty 50 TRI has reached 35000 in record 204 days.

Source: NSE Indices, As on 30th June 24 Past performance may or may not be sustained in future

Nifty 100 TRI Historical Performance





Index Name	1 Year	3 Years	5 Years	Since Inception
Nifty 100 TRI	33.7%	17.2%	17.4%	17.8%

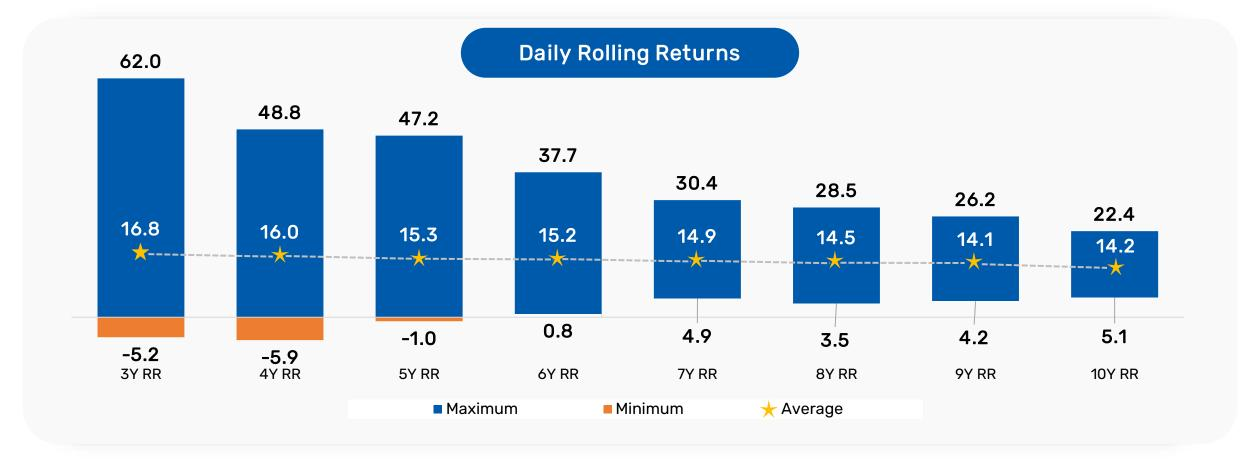
^{*} Less than 1-year Absolute returns, Greater than 1 year Compound Annualized returns

Source: ICRA MFI, Data As on 30th June 24 | Past performance may or may not be sustained in future

BAJAJ FINSERV ASSET MANAGEMENT LIMITED

Relatively Steady Returns & Wealth Creation over Long Term







No negative returns over the 5 years holding period.

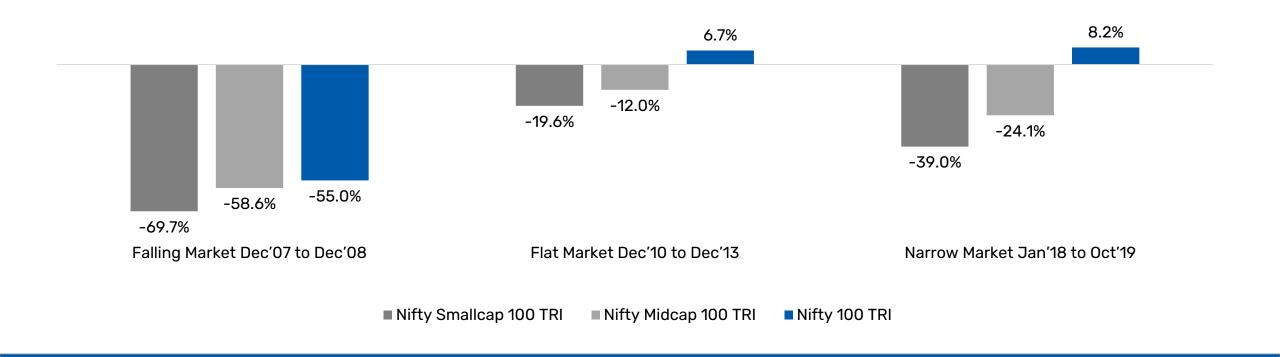


High potential for long term wealth creation.

Source: NSE & Internal Analysis, As on 30th June 24 Index Nifty 100 TRI | Past performance may or may not be sustained in future "RR" Denotes Rolling Return

Large-caps tend to be relatively stable during market fluctuations.





Large Cap Index performed relatively well during Falling Market, Flat Market and Narrow Market than Mid and Small Caps

Past performance may or may not be sustained in future | Source: ICRA MFI

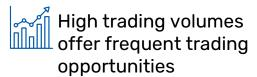
Liquidity Risk in Large Cap are very Low

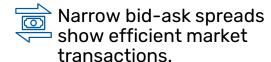


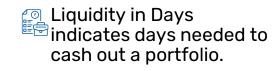


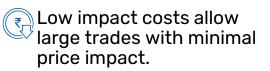
Liquidity in Large-Cap Stocks:







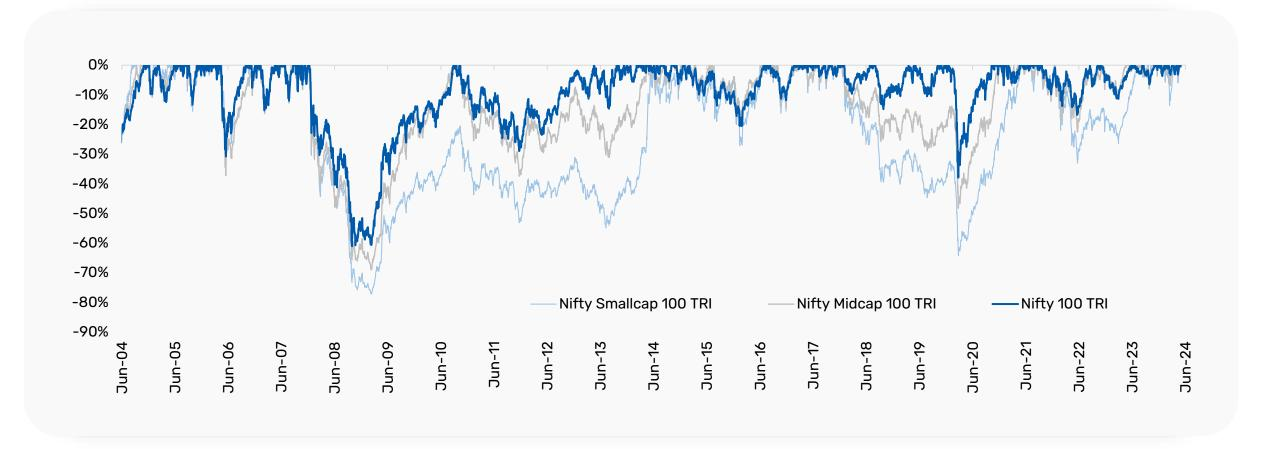




Source ICRA MF I Average of all Large Cap, Mid Cap and Small cap fund's portfolio liquidity measured which are present In the industry. Past performance may or may not be sustained in future

Drawdown Analysis





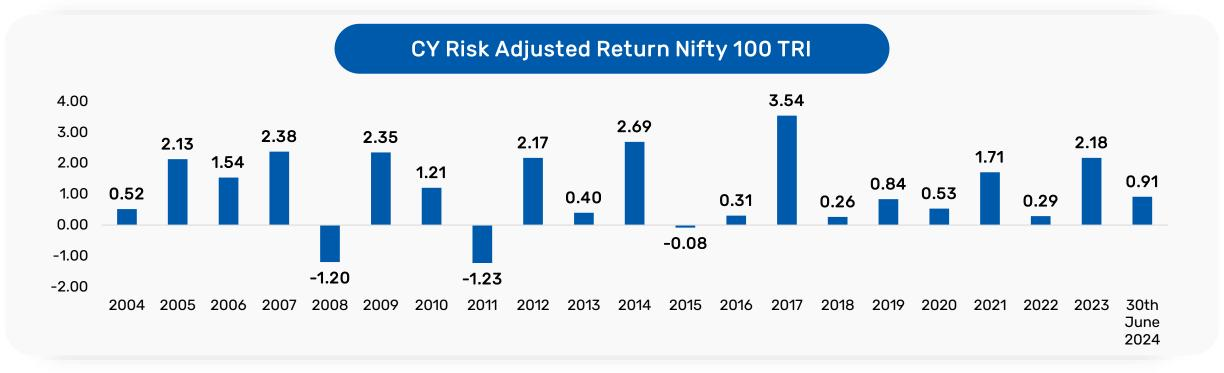
• Large caps tends to fall lesser than their peers in mid and small cap space.

 They regain their losses much faster than their peers

Source: ICRA MFI & Internal Analysis, As on 30th June 24 | Past performance may or may not be sustained in future

Return To Risk Ratio







Large-cap stocks offer stability and lower volatility, boosting risk-adjusted returns.



LiquidityHigh trading volumes and liquidity reduce costs and enhance portfolio management.



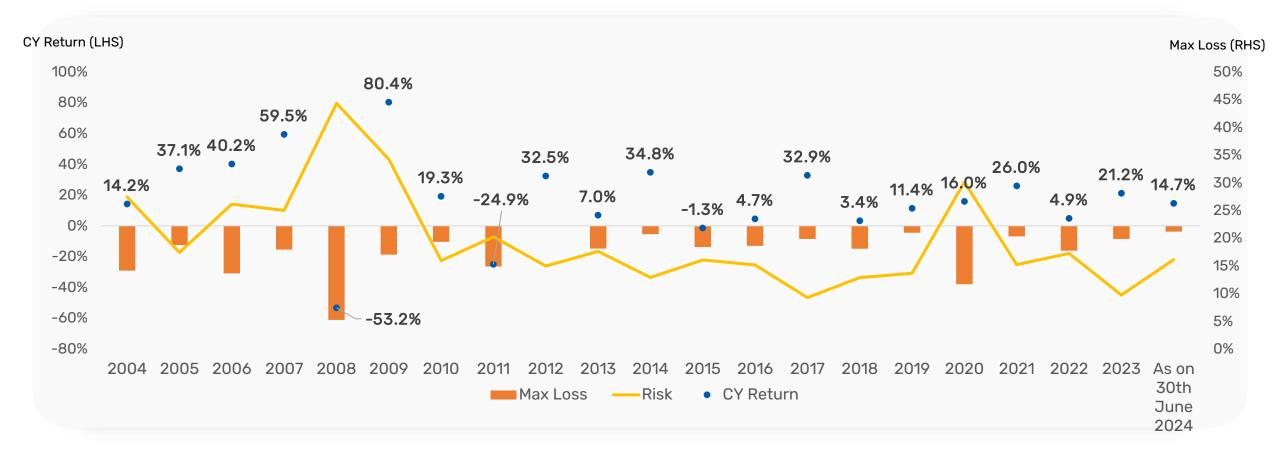
ResilienceLarge-cap stocks perform relatively

consistently across market cycles.

Source: ICRA MFI & Internal Analysis, As on 30th June 24 | Past performance may or may not be sustained in future

Large Caps are Relatively Consistent Performers





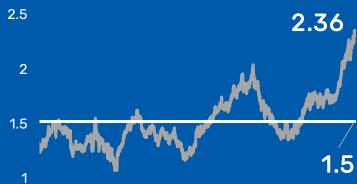
• 18 out of 21 years, Large Caps have closed in the positive territory.

 The Risk (Standard Deviation) of Large Caps have been in below 20 zone for 14 out of last 21 years.

Source: NSE & Internal Analysis, As on 30th June 24 | Past performance may or may not be sustained in future

Large Caps more Attractive Vis a Vis Small & Mid Cap

Midcaps vs large caps







MIDCAPS vs LARGE CAPS —Averag

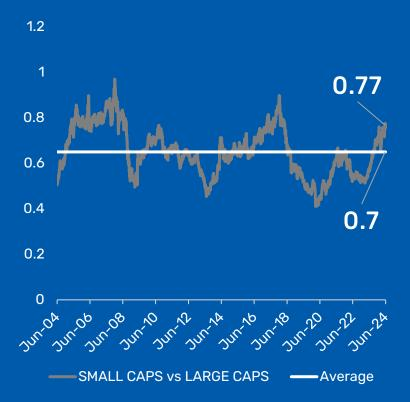
- The relative strength of midcap vis-à-vis large caps is at 2.3X and small caps vis-à-vis large caps at 0.7X.
- The trend has been in an upward move, indicating that the midcap and small cap indices has been outperforming the large cap index.
- The current relative strength, when compared to the long-term median indicates that any mean reversion would be largely positive for large cap stocks.

Source: Bloomberg & Internal Analysis, Nifty 50, Nifty Midcap 100 & Nifty Smallcap 100 Indices value data As on 30th June 24

Past performance may or may not be sustained in future

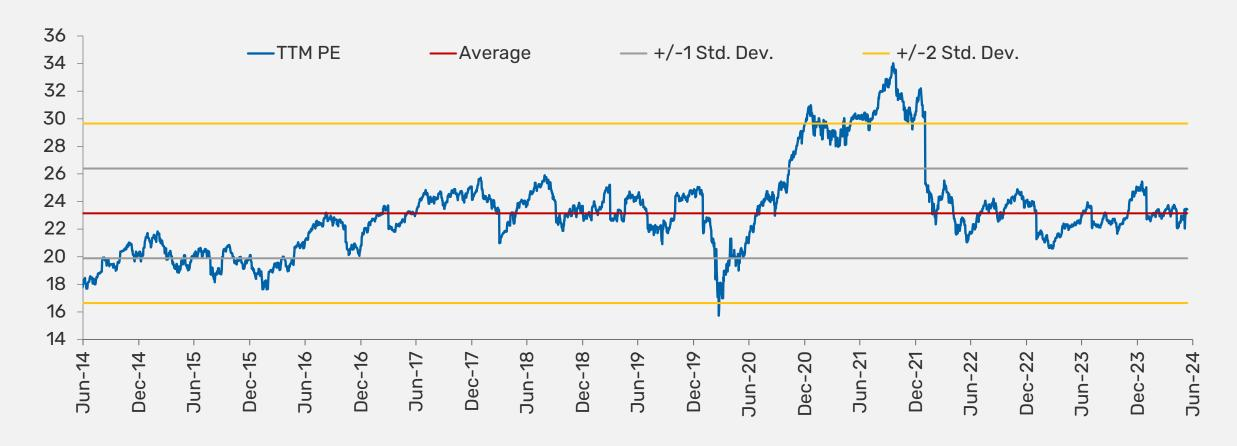


Small caps vs large caps



Large Cap currently available at Fair valuation



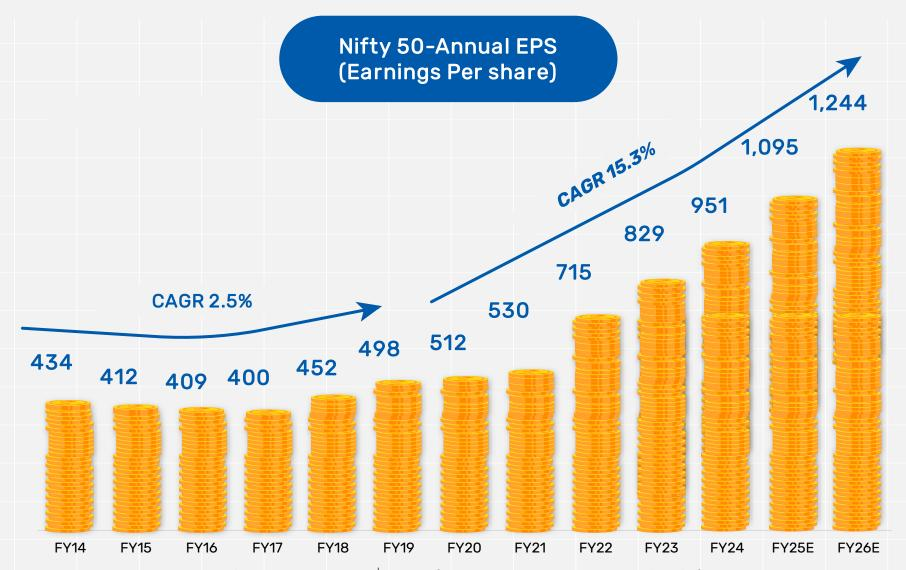


- The current valuation of the large caps is closer to the long-term average of 23.1.
- The valuations have been range bound around the long-term average.
- This indicates that the large caps are fairly valued for long term investments.

Source: ICRA MFI & Internal Analysis, As on 30th June 24 | Past performance does not guarantee future results PE- Price to Earning Ratio

Earnings Growth of Large Caps





Source: Bloomberg, & Internal Analysis As on 31st March 24 | Past performance may or may not be sustained in future "E" Denotes Estimated

Large Caps' earnings have crossed the inflection point in 2021 and currently appears to be in a robust growth phase.

The EPS is expected to grow at 15% and 14% for FY25 and FY26 respectively.

Market Returns and FII Flows: High Co-relation







Strong Inflows Boost Returns: High FII inflows, like in Q4 2020 and Q2 2023, align with strong Nifty 100 TRI gains.



Outflows Lead to Declines:

Significant FII outflows, such as in Q1 and Q2 2022, coincide with lower or negative Nifty 100 TRI returns.



Moderate Flows Show Mixed Impact:

Neutral or modest FII flows often result in varied Nifty 100 TRI performance.

Source: CDSL and NSE, As on 31st March 24 "Q" in the chart label denotes Quarter *FII- Foreign Institutional Investors Flows are in Cr Rs Past performance may or may not be sustained in future

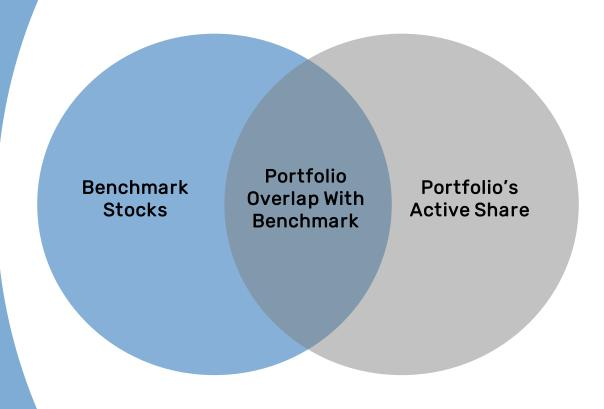




Why to Invest in Bajaj Finserv Large Cap Fund?

If You Buy The Index, You Cannot Beat The Index






- Bajaj Finserv Large Cap Fund will aim to have a high Active Share which would indicate that the fund will take high conviction bets in select stocks for growth.
- Active Share measures the percentage of stock holdings, that deviates from the benchmark index.
- We believe and practice that "if you buy the index, you cannot beat the index."
- Traditional indices reflect the past, but our investment strategy looks ahead, positioning your portfolio for future opportunities and growth.

How Active Share Works





High

Active Share

High Active Share Explained



Stock	Allo	cation	Overlap		
Name	Portfolio A Index		overiap		
Stock A	19	20	19		
Stock B	16	18	16		
Stock C	12	15	12		
Stock D	15	12	12		
Stock E	12	10	10		
Stock F	9	8	8		
Stock G	5	6	5		
Stock H	4	5	4		
Stock I	5	4	4		
Stock J	3	2	2		
Total Portfolio	Overlap	92			
Active Share (1	00 - Overlap)	8			

Stock	Alloc	cation	Overlan	
Name	Portfolio B Index		Overlap	
Stock A	9	20	9	
Stock B	12	18	12	
Stock C	8	15	8	
Stock D	7	12	7	
Stock E	5	10	5	
Stock F	11	8	8	
Stock G	15	6	6	
Stock H	10	5	5	
Stock I	10	4	4	
Stock J	13	2	2	
Total Portfolio	Overlap	66		
Active Share (1	l00 - Overlap)	34		

The above table is an illustration.

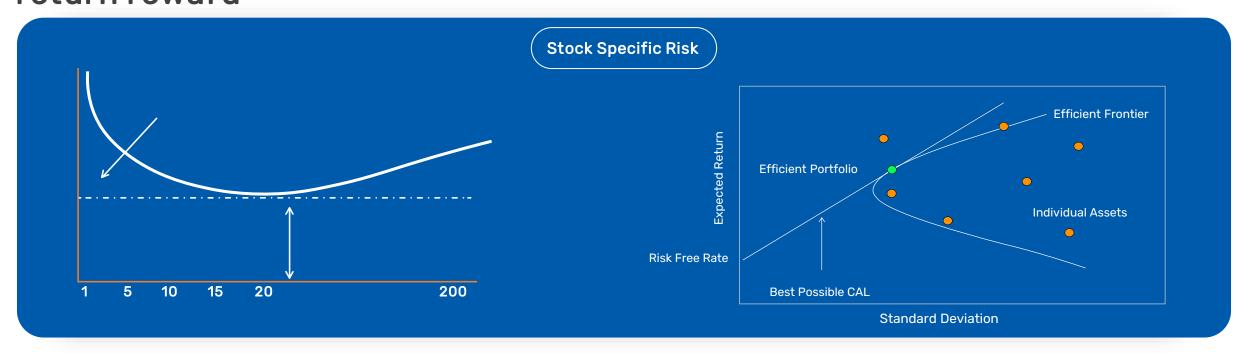
Portfolio A is more index hugging whereas Portfolio B is more actively managed.

- Portfolio Managers often face the stock selection challenge owing to limited stocks in large cap universe (only Top 100).
- Hence, allocating to high-conviction stocks is key to success in managing a Large Cap Fund.

 High Active Share is outcome of high conviction concentrated bets in select stocks

Concentrated Portfolio of 25 to 30 stocks for optimum risk return reward*







Research indicates that holding 20-30 stocks provides statistically significant diversification benefits, reducing portfolio-specific risk.



Introduced by Nobel laureate Harry
Markowitz in 1952, MPT (Modern
Portfolio Theory) optimizes expected
returns for a given risk level by
diversifying across different asset types.



Our strategy is to build a portfolio of approximately 25 to 30 Stocks, aiming for optimal risk diversification consistent with MPT principles.

^{*}The above investment strategy is based on prevailing market conditions and opportunities available at the time of investment. The Fund Manager reserves the right to change the count of stocks invested based on the SID and the opportunities available at the time of investment done,

Position in derivatives will not be considered for the computation of total number of stocks in the portfolio


Our strategy



Highly
Concentrated
portfolio with high
conviction in stock
selection



High Active
Share with aim
to outperform
the benchmark
index over
long-term



Bajaj Finserv Large Cap Fund

Our investment philosophy





 Outperform the market on superior information collection



- Outperform the market on processing information better
- Quant models, Analytical models



- Outperform the market by better decision making
- Take advantage of crowd over-reaction and underreaction
- Reduces one's own behavioral pitfalls










Portfolio construction process





Scheme features



Scheme Type

An open ended equity scheme predominantly investing in large cap stocks

Plans

Bajaj Finserv Large Cap Fund - Regular Plan | Bajaj Finserv Large Cap Fund - Direct Plan

Option

Growth & IDCW

Minimum Application Amount

Rs. 500 (Plus multiples of Re.1)

Minimum Additional Application

Rs. 100 (Plus multiples of Re.1)

Entry Load

Not Applicable

Exit Load

For each purchase of units through Lumpsum / switch-in / Systematic Investment Plan (SIP) and Systematic Transfer Plan (STP), exit load will be as follows:

- if units are redeemed / switched out within 6 months from the date of allotment: 1% of applicable NAV.
- if units are redeemed/switched out after 6 months from the date of allotment, no exit load is payable.

The Scheme will not levy exit load in case the timelines for rebalancing portfolio as stated in SEBI Master Circular for Mutual Funds dated May 19, 2023, is not complied with.

Fund Manager

Mr. Nimesh Chandan and Mr. Sorbh Gupta (Equity Portion) | Mr. Siddharth Chaudhary (Debt Portion)

Benchmark Index

Nifty 100 Total Return Index (TRI)

SIP / SWP / STP

Available

BAJAJ FINSERV LARGE CAP FUND



This product is suitable for investors who are seeking*:

· wealth creation over long term

 to invest predominantly in equity and equity related instruments of large cap companies

^{*}Investors should consult their financial advisers if in doubt about whether the product is suitable for them.



An open ended equity scheme predominantly investing in large cap stocks

#The above product labelling assigned during the New Fund Offer is based on internal assessment of the Scheme Characteristics or model portfolio and the same may vary post NFO when actual investments are made.



This document should not be treated as endorsement of the views/opinions or as an investment advice. This document should not be construed as a research report or a recommendation to buy or sell any security. This document alone is not sufficient and should not be used for the development or implementation of an investment strategy. The recipient should note and understand that the information provided above may not contain all the material aspects relevant for making an investment decision. The decision of the Investment Manager may not always be profitable; as such decisions are based on the prevailing market conditions and the understanding of the Investment Manager. Actual market movements may vary from the anticipated trends. Neither Bajaj Finserv Mutual Fund / Bajaj Finserv Mutual Fund Trustee Limited / Bajaj Finserv Asset Management Limited nor its Directors or employees shall be liable for any damages whether direct or indirect, incidental, punitive special or consequential including lost revenue or lost profits that may arise from or in connection with the use of the information. Investors are advised to consult their own investment advisor before making any investment decision in light of their risk appetite, investment goals and horizon. This information is subject to change without any prior notice.

Mutual Fund investments are subject to market risks, read all scheme related documents carefully.

THANK YOU